

Mini Smoke Damper • Class II • Single Thickness Blades • 250°F or 350°F • Integral Sleeve • Galvanized Steel

STANDARD CONSTRUCTION

FRAME: 20 GA. galvanized steel flat by 18" long integral sleeve.

BLADES: 16 GA. galvanized steel single thickness, parallel action.

AXLES: Plated solid steel stub.

BEARINGS: Oil impregnated bronze.

LINKAGE: Galvanized steel angle interconnect with plated steel

brackets and pivots located on blade.

STOPS: 18 GA. galvanized steel at head and sill.

BLADE SEALS: Silicone.

JAMB SEALS: Stainless steel.

SLEEVE: Integral 20 GA. galvanized steel by 18" long.

RETAINING ANGLES: 1/2" x 16 GA. adjustable perimeter mounting

angle.

CAULKING: Hardcast Irongrip 601 or UL-listed equivalent.

FINISH: Mill on galvanized steel.

ACTUATOR: Electric or pneumatic. Factory-installed for power-

open/spring-close (fail close) operation. External left-hand mounted as viewed from jackshaft side of

damper.

OPTIONS

Integral Dual Position Indication (IDPI) switches

Model SM-501 Flow-rated smoke detector shipped loose

Model SM-501 Flow-rated smoke detector mounted and wired (6" minimum damper height with a 20" sleeve - extra 2" on jackshaft side)

Tab-lock retaining angles

Stainless steel bearings

Copper tubing (for pneumatic actuators)

Optional 19" or 20" sleeve depth - Additional sleeve length is added to the non-jackshaft side unless ordered with mounted smoke detector and/or less than 6"H with B-Pan Transition

Round or oval transitions

Short-width (less than 16") and/or short-height (less than 6") transitions

NOTES

- 1. "A" width and "B" height are opening dimensions. Damper frames are provided approximately $\frac{1}{4}$ " undersized.
- 2. Dampers available in 1" increment only.

DAMPER SIZES

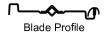
Orientation	Horizontal & Vertical			
Panels	Minimum Panel	Maximum Panel		
Rectangular	4"W x 4"H (6"W x 6"H frame)	24"W x 24"H		
Round	4" dia. (6"W x 6"H frame)	22" dia.		
Oval	4"W x 4"H (6"W x 6"H frame)	22"W x 22"H		

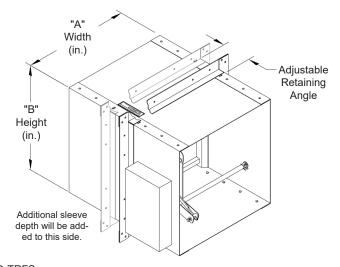
*Dampers smaller than minimum frame size require a transition. Reference SD-TRFS. Dampers less than 6"H will have a 20" sleeve with the additional sleeve length on the jackshaft side when a B-Pan type transition is ordered.

UNDERWRITERS LABORATORIES INC.® CLASSIFIED DYNAMIC SMOKE DAMPER LEAKAGE RESISTANCE CLASS II LOUVERS DAMPERS FILE # R16591

This smoke damper meets the construction and performance requirements of:

- Underwriters Laboratories Inc. Standard 555S
- National Fire Protection Association Standards 80, 90A, 92, 101, 105
- ICC's International Building Code
- California State Fire Marshal Listing #3230-1328:121
- Underwriters Laboratories Inc. Approved for dual direction airflow and dynamic conditions.
- Underwriters Laboratories Inc. Classified for use in smoke control systems for Leakage Class II and 250°F or 350°F.
- · Actuators must be controlled by a smoke detection system.



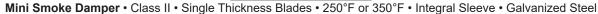


									6	
Itam #	041	Damper Size	Horizontal	Vertical	250°F	350°	Velocity	Pressure	ONAL ST	
itein#	Item # Qty		Orientation		Temp.	Rating	Operation	nal Rating	<u>Uni</u>	on Made
Arch.	/ Eng.:				EDR:		ECN:		Job:	
Conti	ractor:									
	roject:				Date:	To the second se	DWN:		DWG:	

In the interest of product development, Louvers & Dampers reserves the right to make changes without notice.

Louvers Dampers

A Mestek Company



OPERATIONAL RATING

Maximum Differential Pressure: 4 in. w.g. Maximum Velocity: 2000 fpm

LEAKAGE RATING

UL Class II

20 cfm per sq. ft. maximum @ 4 in. w.g.

SOUND RATING

The Noise Criterion data below was tested in accordance with ASTM E477.99 in the center octave band.

Noise Criterion (NC)					
Damper	Velocity fpm (m/s)				
Size	1000 (5.08)	2000 (10.16)	3000 (15.24)	4000 (20.32)	
12"W x 12"H (305mm x 305mm)	22dB	44dB	55dB	62dB	

PRESSURE DROP RATING

The pressure drop data shown below is based on laboratory conditions. The test setup does not take into account elbows or other duct fittings that are part of every actual duct system. The configuration of the actual duct system immediately upstream and downstream of the damper often contributes more pressure loss than the damper itself.

12"W x 12"H

Velocity (FPM)	ΔP (in. w.g.)		
500	0.01		
1000	0.04		
1500	0.09		
2000	0.16		
2500	0.25		

24"W x 24"H

Velocity (FPM)	ΔP (in. w.g.)
500	0.01
1000	0.04
1500	0.08
2000	0.15
2500	0.23

This damper tested in accordance with AMCA 500-D, Figure 5.3

Intake air converted to standard air density.



certifies that the model KR2 damper shown here is licensed to bear the AMCA seal. The ratings shown are based on tests and procedures performed in accordance with AMCA Publication 511 and comply with the requirements of the AMCA certified Ratings Program. The AMCA Certified Ratings Seal applies to Air Performance Ratings only.

