Page 1

STANDARD CONSTRUCTION

FRAME: 20 GA. galvanized rolled frame, 18" deep. **BLADES:** 20 GA. double thickness galvanized steel

(equal to 14 GA.)

AXLES: ½" diameter galvanized or plated steel, full length.

BEARING: Oil impregnated bronze sleeve. **STOPS:** Full open and full closed angle stops.

BLADE SEAL: Silicone.
CAULKING: UL approved.
FINISH: Mill.

ACTUATOR: Electric. Factory-installed for Power-Open/Spring-Close

(fail close) operation. External left-hand mounted as

viewed from jackshaft side of damper.

OPTIONS

Integral Dual Position Indication (IDPI) switches.

Model SM-501 Flow-rated smoke detector, ships loose only.

Model 2D51 No-flow smoke detector, ships loose only.

Rolled retaining angles.

Stainless steel bearings.
Copper tubing (for pneumatic actuators).

Retaining plates
Pneumatic Actuator

NOTES

- 1. Dampers are available in 2" diameter increments only.
- 2. Dampers greater than or equal to 20" will require factory-mounted rings in the center of the damper.

UNDERWRITERS LABORATORIES INC.®

CLASSIFIED FIRE AND SMOKE DAMPER
FIRE RESISTANCE RATING 1½ HR
LEAKAGE RESISTANCE CLASS I

Dampers FILE # R16591

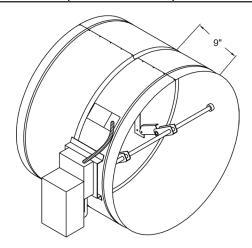


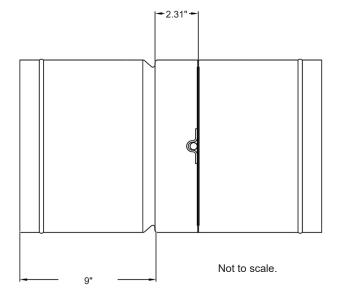
This fire/smoke damper meets the construction and performance requirements of:

- Underwriters Laboratories Inc. Standard 555S and 555
- National Fire Protection Association Standards 90A, 92A, and 92B.
- ICC's International Building Code
- California State Fire Marshal Listing #3225-1328:123
- Underwriters Laboratories Inc. Approved for dual direction airflow and dynamic conditions.
- Underwriters Laboratories Inc. Classified for use in fire resistive ratings of less than 3 hours.
- Underwriters Laboratories Inc. Classified for use in smoke control systems for Leakage Class I and 250°F or 350°F.
- Actuators must be arranged to operate automatically, must fail close upon loss of power, and must be controlled by a smoke detection system.

DAMPER SIZES

Orientation	Horizontal & Vetical			
Panel Size	Minimum Size	Maximum Size		
Damper Diameter	6" dia.	24" dia.		





				Vestical	25005	35005			
Item #	Qty	Damper Size	Horizontal	Vertical tation	250°F Air Temp	350°F			Union Made
			Officiation		All Tellip	. ixacing			Omon Hade
Arch. / Eng.:					EDR:		ECN:	Job:	
Contr	actor:			·					
Project:					Date:		DWN:	DWG:	

In the interest of product development, Louvers & Dampers reserves the right to make changes without notice.

Louvers Dampers

A Mestek Company

OPERATIONS RATINGS

Maximum Differential Pressure: 4 in. w.g. or 6 in. w.g. depending on actuator selection. Maximum Velocity: 2000 fpm or 3000 fpm depending on actuator selection.

LEAKAGE RATINGS

UL Class I

8 cfm per sq.ft. maximum @ 4 in. w.g.

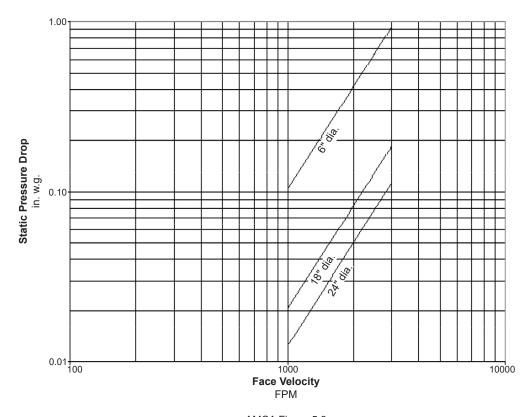
SOUND RATINGS

No ratings available.

PRESSURE DROP RATINGS

The pressure drop data shown below is based on laboratory conditions. The test setup does not take into account elbows or other duct fittings that are part of every actual duct system. The configuration of the actual duct system immediately upstream and downstream of the damper often contributes more pressure loss than the damper itself.

This product was tested in accordance with AMCA Standard 500D.



AMCA Figure 5.3

